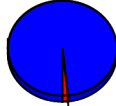
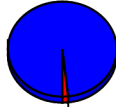
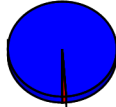

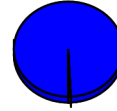


Trap #	Date	Species	Count	Percent
LC-010	LIGHT	Larimer	Timnath-Downtown	
	06/12/2017	Aedes (Oc.) dorsalis	6	1 %
	06/12/2017	Aedes (Oc.) melanimon	4	1 %
	06/12/2017	Aedes vexans	462	96 %
	06/12/2017	Culex tarsalis	8	2 %
		Trap Total	480	
				 <ul style="list-style-type: none"> ■ Aedes-Oc ■ Anopheles ■ Culex ■ Culiseta ■ Other
LC-022	LIGHT	Larimer	Timnath-Golf Course	
	06/12/2017	Aedes vexans	58	98 %
	06/12/2017	Culex tarsalis	1	2 %
		Trap Total	59	
				 <ul style="list-style-type: none"> ■ Aedes-Oc ■ Anopheles ■ Culex ■ Culiseta ■ Other
LC-048	LIGHT	Larimer	Timnath-Summerfields	
	06/12/2017	Aedes (Oc.) dorsalis	14	4 %
	06/12/2017	Aedes (Oc.) melanimon	4	1 %
	06/12/2017	Aedes vexans	330	94 %
	06/12/2017	Culex tarsalis	4	1 %
		Trap Total	352	
				 <ul style="list-style-type: none"> ■ Aedes-Oc ■ Anopheles ■ Culex ■ Culiseta ■ Other
LC-050	LIGHT	Larimer	Timnath-Wildwing	
	06/12/2017	Aedes (Oc.) dorsalis	9	7 %
	06/12/2017	Aedes (Oc.) melanimon	5	4 %
	06/12/2017	Aedes vexans	111	89 %
		Trap Total	125	
				 <ul style="list-style-type: none"> ■ Aedes-Oc ■ Anopheles ■ Culex ■ Culiseta ■ Other
LC-051	LIGHT	Larimer	Timnath-Saratoga Falls	
	06/12/2017	Aedes (Oc.) dorsalis	32	3 %
	06/12/2017	Aedes (Oc.) melanimon	104	11 %
	06/12/2017	Aedes vexans	796	85 %
	06/12/2017	Culex tarsalis	7	1 %

Trap #	Date	Species	Count	Percent
--------	------	---------	-------	---------

Trap Total 939



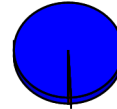
- Aedes-OC
- Anopheles
- Culex
- Culiseta
- Other

LC-052	LIGHT	Larimer	Walmart East at Poudre River
--------	-------	---------	------------------------------

06/12/2017 Aedes vexans 1,004 99 %

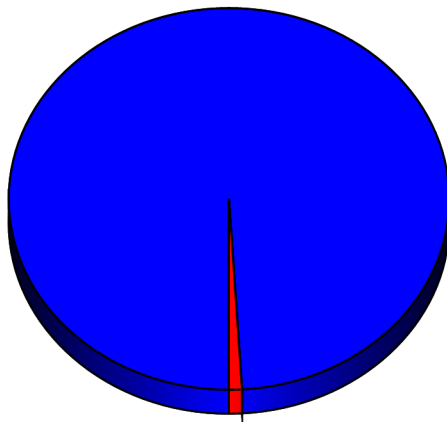
06/12/2017 Culex tarsalis 8 1 %

Trap Total 1,012



- Aedes-OC
- Anopheles
- Culex
- Culiseta
- Other

Grand Total 2,967



- Aedes-OC
- Anopheles
- Culex
- Culiseta
- Other

TOTAL	%
2,939	99 %
0	0 %
28	1 %
0	0 %
0	0 %